

EE160

HVAC Humidity and Temperature Transmitter


Specially designed for HVAC, the EE160 sensor by E+E Elektronik is a costeffective, highly accurate and reliable solution for measuring relative air humidity and temperature.

The enclosure minimizes installation costs and provides outstanding protection against contamination and condensation, thus ensuring flawless operation.

The EE160 employs the new humidity/temperature E+E sensor element HCT01 with excellent long term stability and resistance against pollutants. In combination with a long calibration experience, the EE160 provides a measurement accuracy of ±2.5%RH and is available for wall or duct-mounted with current, voltage or Modbus RTU output.



A configurator makes it possible to freely select the scaling of the temperature output and configure the Modbus parameters. The configurator software, which is free of charge, allows additionally for an on-site adjustment of the humidity and temperature.



v1.2 **EE160**

Technical data

Measured values

Relative Humidity	
-------------------	--

Sensor	E+E Sensor HCT01-00D
Analog output 0100% RH	$0-10 \text{ V}$ $-1 \text{ mA} < I_{\scriptscriptstyle L} < 1 \text{ mA oder}$
	4-20 mA (two-wire) R _L < 500 Ohm
Digital output*	RS485
Working range	1095% RH
Accuracy at 20°C	±2.5% RH
Temperature dependency	typ. ±0.03% RH/°C
Temperature	
Sensor	Pt1000 (tolerance class B, DIN EN 60751)
Analog output ¹⁾	0-10 V
	4-20 mA
Digital output*	Modbus RTU
T-Accuracy at 20°C	±0.3°C
passive T-output	see ordering code
eral	

General

Power supply

for 0 - 10 V / RS485 15 - 35V DC or 24V AC \pm 20% for 4 - 20 mA 10V + $R_{\rm L}$ x 20 mA < $U_{\rm v}$ < 35V DC

Current consumption

Analog with DC power supplytyp. 5mA

with AC power supplytyp. 13mA_{eff}

Digital* with AC power supplytyp. 2mA

Connection Screw terminals, max. 1.5 mm²

Housing / protection class Polycarbonate (UL listed) / IP65
Cable gland M16 x 1.5

Cable gland M16 x 1.5
Sensor protection membrane filter

Electromagnetic compatibility EN61326-1

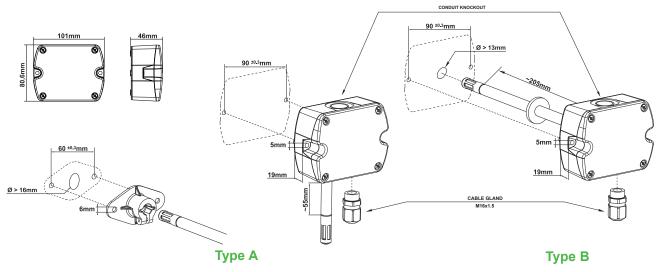
EN61326-2-3

Temperature ranges Operating temperature: -15...60°C (5...140°F)

*Available from Q4/2012

1) Output scaling see Ordering Guide

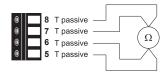
Dimensions (mm)

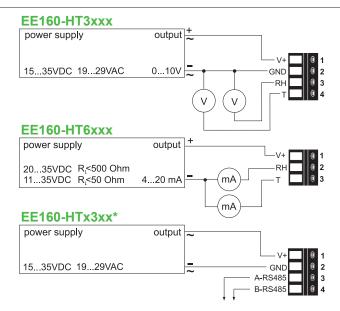


EE160 41



Connection diagram





Ordering Guide

Configuration

MODEL		ANALOG	3 1)	DIGITAL	1)*	PASSIVE T-SE	NSOR ²⁾	HOUSING	TYPE		FILTER	
humidity + temperature	` '	0-10V 4-20mA none	(-)	RS485 none	(x)	Pt 100 DIN A Pt 1000 DIN A NTC 10k none	(A) (C) (E) (x)		wall mount duct mount	(A) (B)	membrane filter	(B)
EE160-												

Interface parameter - analog output

OUTPUT SCA	SCALII	NG	UNIT			
temperature	(Tx)	-3040° -4060° -1050°	(001) (002) (003) (004)	metric non-metric	(M) (N)	
		other	(xxx)			

Interface parameter - digital output*

PROTOCOL		BAUDRATE		PARITY		STOPBITS		UNIT	
modbus	(1)	9600	(A)	odd	(O)	1 stopbit	(1)	metric	(M)
		19200	(B)	even	(E)	2 stopbit	(2)	non-metric	(N)
		38400	(C)	no parity	(N)				

¹⁾a combination of analog and digital version is not possible ²⁾analogue version only * Available from Q4/2012

Accessories

- EE160 Cable for configuration adapter (HA011059)* - Configuration adapter
* only for EE160 analog version (HA011050)

Order example

Analog output

EE160-HT6xAPAB/Tx001M

Model: humidity + temperature transmitter

Analog output: 4-20mA Pt 100 DIN A Passive T-Sensor: Housing: polycarbonate wall mounting Type: membrane filter Filter:

Output scaling: temperature Scaling: -30...40° Unit: metric

Digital output

EE160-HTx3xPBB/1AE1N

Model: humidity + temperature transmitter

Digital output: RS485 polycarbonat Housing: Type: duct mounting Filter: membrane filter

Protocol: Modbus Baudrate: 9600 Parity: even Stopbits: non-metric Unit:

EE160 42